The CSL-100 LED linear light is a lighting solution that integrates into a T-Grid for suspended ceilings applications. It can be seamlessly integrated or retrofit into standard 9/16" or 15/16" T-Grid of suspended ceilings. It can also replace selected cross tees of the grid ceiling suspension system where light is desired. It can be parallell connected 3pcs per power supply.







LED LINEAR MODULE

Project _ Location _ Quote/Ref#_



SPECIFICATIONS

INPUT VOLTAGE 100-277 VAC

POWER CONSUMPTION 10W (2 Ft.) | 20W (4 Ft.)

LUMEN FLUX 1300 Lm. (2Ft.) 2600 Lm. (4Ft.)

90+ CRI

580 Lm/ Ft. (9/16") **EFFICACY**

650 Lm/ Ft. (15/16")

COLOR TEMPERATURE 30K/35K/40K **DIMMING** O-10V (12%-100%)

OPERATING TEMPERATURE 40°F (-40°C) to +140°F (+60°C)

BEAM ANGLE 120° SIGNAL CURRENT $< 1.5 \, \text{mA}$ 1 for 3 units DRIVER

DLC Listed, UL Listed **CERTIFICATIONS**

LUMEN MAINTENANCE 50,000 Hrs. WARRANTY 5 Years

FEATURES

- · Up to 2600 Lm.
- · 90+ CRI
- · Designed for T-Grid suspension ceilings
- · Available in 2Ft and 4Ft lengths
- · Suitable for accent or ambient lighting
- · Multiple CCT options available
- · Superior Color Rendering Index (CRI)
- · UL Listed
- · DLC Listed
- · Fully Dimmable
- · Damp Rated















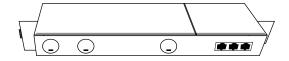
MODEL	SIZE	COLOR TEMP	DIMMING	T-GRID TYPE	DRIVER
CSL-100	2 2 Ft.	30K 3000K	DM10 0-10V	9/16 9/16 Flat	DRV-30W-DIM10* 2 Ft. 0-10 Driver
	4 4 Ft.	35K 3500K		15/16 15/16 Flat	DRV-60W-DIM10* 4 Ft. 0-10 Driver
		40K 4000K	 	9/16SLT 9/16 Slot	EMEG Remote Emergency Battery
			 		*1 Driver for every 3 Units
	 	 	 	1	



DRIVERS

DRV-30W-DIM10 2 FT. 0-10V DIMMING DRIVER

DRV-60W-DIM10 4 FT. 0-10V DIMMING DRIVER



EMERGENCY LED BATTERY (EMEG)

When AC power fails, the Emergency LED Driver (EM) immediately switches to emergency mode; operating for a minimum of 90 minutes. When AC power is restored, the emergency driver automatically returns to charging mode.

*One Emergency Battery Per Driver required.

LUMINAIRE LOAD POWER 60W (MAX.)
FIXTURE EFFICACY 110 Lm/W
STANDBY POWER < 0.4W
EMERGENCY OPERATION 90 Minutes

OPERATING TEMPERATURE 0°F (0°C) ~ 122°F (50°C)

BATTERY Lithium

RECHARGE 24 Hrs.

CERTIFICATIONS UL Listed, CEC

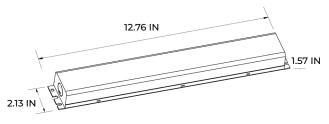
DIMENSIONS 12.76" x 2.13" x 1.57" (LxWxH)

INPUT				
INPUT CURRENT (MAX.)	70 MA			
INPUT POWER (MAX.)	3.2W			
INPUT VOLTAGE RANGE	100-277V AC, 50-60Hz			

OUTPUT				
OUTPUT VOLTAGE	170V DC			
OUTPUT WATTAGE	8W			
OUTPUT POWER	880 Lm (8W)			



DIMENSIONS



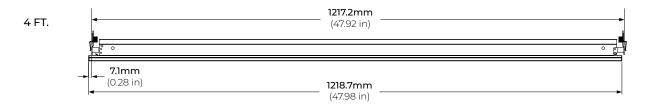




DIMENSIONS

T-GRID — TYPE 9/16





T-GRID — TYPE 15/16







UNIVERSAL COMPATIBILITY

This innovative green lighting solution is designed to seamlessly integrate into T-Grid suspended ceilings, offering compatibility with 9/16" flat, 9/16" slot, 9/16" interlude, or 15/16" flat T-grid systems. It serves as a replacement for specific cross tees within the suspended grid ceiling, providing desired illumination.

