



SPECIFICATIONS

ТҮРЕ	Surface mount
AVAILABLE LENGTHS	49.25", 84" and 98.5"
FINISH	White / Black / Silver
LENS OPTIONS	Frosted
CHANNEL	ALP-20
LENS (INCLUDED)	ALP-20-LN (frosted)
END CAP	ALP-20-EC
MOUNTING CLIPS	ALP-20-CL
ADJUSTABLE BRACKET	ALP-20-BKT-ADJ
ADJUSTABLE BRACKET	ALP-20-ASB

Compatible with LED strips up to **12mm (0.5")** wide.

- LED tape light sold separately.
- Frosted Lens diffuser included
- 2 (two) end caps included with every channel.

Custom color finishes available (powder-coating).



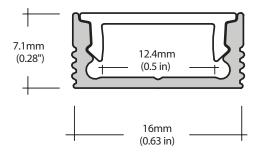
JOB NAME: _____ LOCATION: _____ QUOTE/REF#: ____

The ALP-20 is an Architectural-grade LED extrusion designed for surface mount applications and can fit linear LED strips up to **12mm (0.5")** wide. Made from high quality aluminum and manufactured with a patented frosted diffuser for maximum lumen output and wider beam distribution.

FEATURES

- Customizable
- Durable, anodized aluminum
- Protects LED systems from dust and other elements
- Slim, low profile design
- Dissipates heat from LED, prolonging its lifetime

DIMENSIONS





STANDARD ORDERING CODE (CHANNEL)

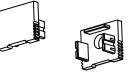
Model	Length	Lens	Light Engine	Finish
ALP20	49 49.25"	FR Frosted	See p. 4	WH White
	84 84"			SI Silver
	98 98.5″			BK Black
				CU Custom

(powder-coat)



ALP-20-LN | Plastic Lens (included) TYPE R (frosted) LENGTHS 49.25' and 98.5' ALP-20 | Aluminum Channel MOUNTING Surface LENGTHS 49.25' and 98.5'

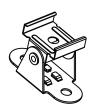
ALP-20-EC | End Cap
*Two end caps included with every channel



ALP-20-CL | Metal Mounting Clips



ALP-20-BKT-ADJ | Adjustable Brackets



ALP-20-ASB | Adjustable Brackets





COMPATIBLE LED STRIPS

Indoor	Outdoor	Indoor Color-changing
LSM-15 1.5W/Ft., 120 Lumens		LSP-20-RGB 2.2W/FT
LSM-25 2.2W/Ft., 185 Lumens		LSP-50-RGB 4.4W/FT
LSM-30 3.0W/Ft., 250 Lumens		LSP-58X-RGB 5.8W/FT
LSM-40HF 4.0W/Ft., 440 Lumens		
LSM-45 4.4W/Ft., 370 Lumens		
LSP-50 4.4W/Ft., 380 Lumens		

LSM-55 5.5W/Ft., 500+ Lumens

LSM-55MX

5.5W/Ft., 500+ Lumens